Sleep Enhancement

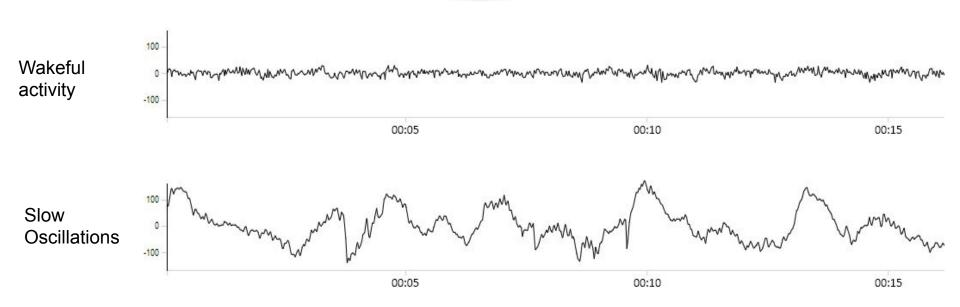
Recovery, memory and performance

Evoked Response & Sleep Enhancement

Summary

Evoked Response developed audio sleep stimulation that increases neural activity called Slow Oscillations (SO), as well as time spent in Slow-Wave Sleep (SWS), which are both crucial for memory consolidation, neural plasticity, bodily recovery, metabolism, mood and general health.

What are Slow Oscillations (SO)?



Images taken from Evoked Response EEG recordings

Slow-Oscillations In Sleep Stages

Stage 2 (Light Sleep)

Slow-Oscillations are used to regulate memory consolidation. When an SO is present in this stage, it usually precedes a "sleep spindle" which indicates one of the day's events going into long term memory.

Stage 3 (Deeper Sleep)

Slow-Oscillations start to appear more frequently in this stage. Memories are still being created, but slow-oscillations are also involved in the body's ability to repair itself, and a healthy immune system.

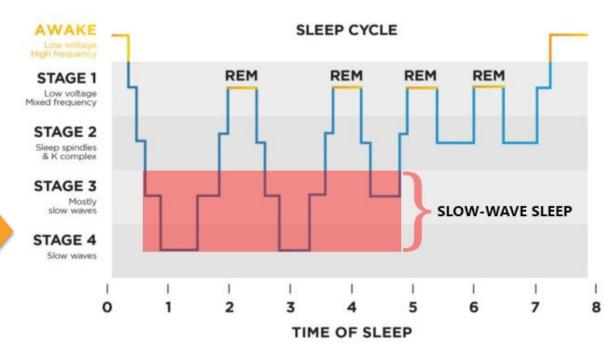
Stage 4 (Deepest Sleep)

Slow-Oscillations dominate this stage, where they are critical for hormone release, metabolism, and flushing adenosine or beta-amyloids from the brain (toxins left over after the day). If you do not have sufficient SO activity, you can wake up feeling groggy even if you sleep 8 hours.

Slow-Oscillations Throughout The night

Slow Oscillations (SO) dominate ~30% of Stage 3 and ~50% of Stage 4 sleep, which is why they have become known collectively as Slow-Wave Sleep (SWS).

However, SO are also used to regulate memory consolidation in Stage 2 (light sleep) and slightly faster versions are even found in REM.



What's so great about Slow Oscillations?

Slow-Oscillations (SO) are the most important neural signals in sleep. Period.

- They are found in <u>every non-REM stage of sleep</u>.
- They regulate the <u>consolidation</u> of <u>long-term memory</u>.
- They regulate <u>bodily repair, recovery</u>, <u>neural plasticity</u>, the release of growth hormone, <u>immune</u> <u>system regulation</u>, <u>metabolism</u>, <u>clearing the brain</u> of beta-amyloids, adenosine and other toxins built up during the day, and <u>more</u>.
- Every mammal tested exhibits SO. It is crucial to cellular health.

Read more <u>here</u> and <u>here</u>.

The Business Of Slow Oscillations

There is a *rapidly growing business* surrounding SO.

Example: the DREEM band's primary business is the stimulation of slow waves using audio (awaiting FDA approval).

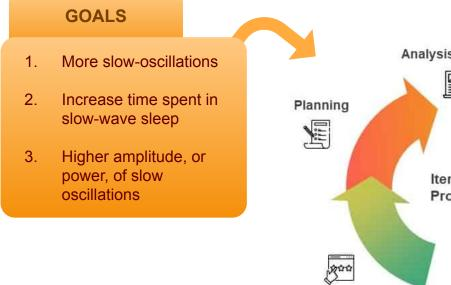
Audio stimulation has already been proven to <u>enhance memory</u>, <u>immune function</u>, <u>slow</u> <u>Alzheimer's</u> and <u>more</u> using a closed-loop EEG system.

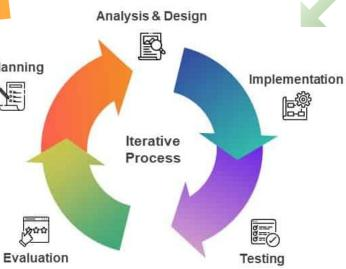
There is already published research showing the effectiveness of <u>auditory stimulation</u> <u>without an EEG loop</u>.

Evoked Response stays ahead of the game using extensive testing and rapid iteration on processes to achieve results above what is seen in academia (yet).

There is a *large business opportunity* here. To be the first, and the best. Calm and Headspace do sleep music, but do not have this technology.

Sleep Enhancement Approach





FACTS

- 1. During sleep, the brain monitors audio, making it the perfect vector for stimulation.
- 2. Audio stimulation can create Slow Oscillations in the brain

14 Day Sleep Study (Averages)



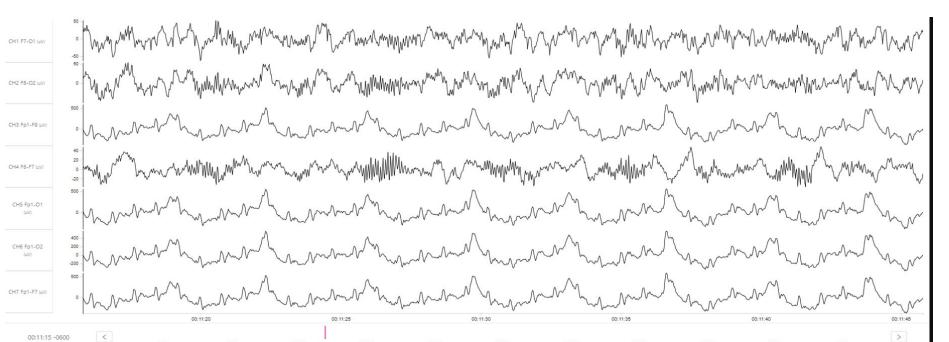
Sleep Stimulation In Action

Stimulation creates consistent regularity in EEG readouts. The brain becomes more coordinated, facilitating rhythmic communication across the entire cortex.

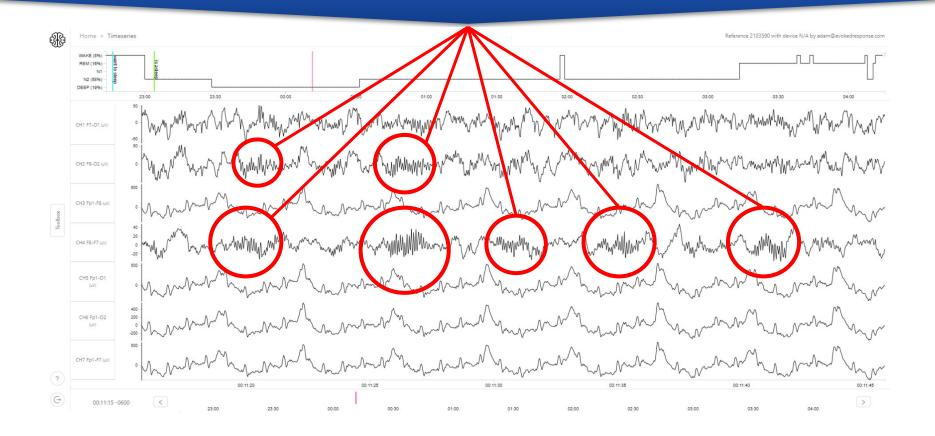
	Control (Silence)		Sleep Music
CH1 F7-01 (M)			M Man Man Man Man Man Man Man Man Man Ma
CH2 F6-O2 (M)		H2 F8-02 (JA) 0 -	S. M. M. Der M. M. Marker and M. M. Marker Marker and M. M. Marker and M. M
CH3 Pp1-F8 (un)		H3 Fp1-F8 (J4)	shahahahaha wita walan halamina walan walan ka wata waka ka
CH4 F8-F7 (JV)		100 - H4 F8-F7 (V), 0 -	
CH5 Fp1-O1 (W)	<u>_</u>	-100	alea ha hayon hayon ha hayon ha hayon
CH6 Fp1-O2 (24)	In many many many many many many many man		and a share of the second of the
CH7 Pp1-F7 (JI)	see new new new new new new new new new n		al and a low of the second of the second of the second and the second of the second of the second of the second A configuration of the second
21:52:14 -050	.0 C	-100	AT AND TALEND AND AND AND AND AND AND AND AND AND A

Memory Consolidation

"Sleep spindles" can be clearly seen throughout every recording, indicating an *experience from the day being consolidated to long term memory.*

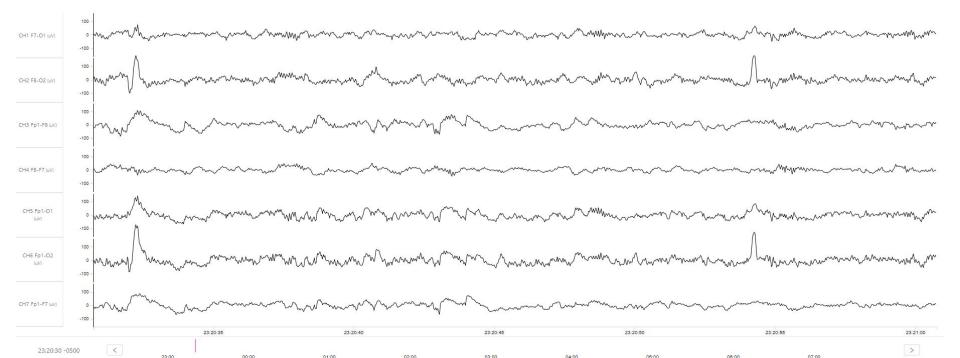


Sleep Spindles



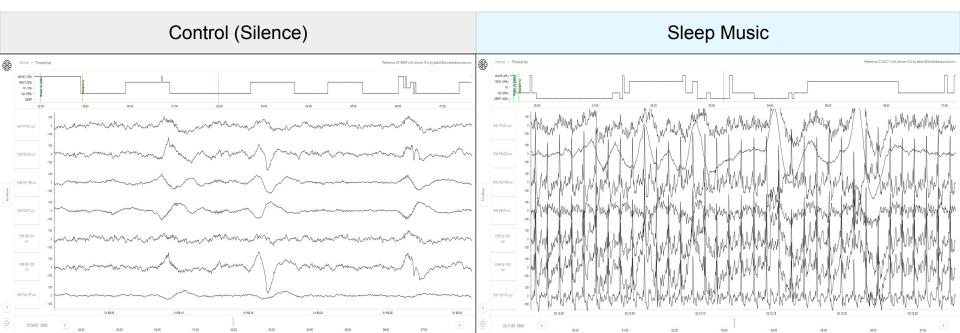
Control Spindle Activity

Control group exhibited significantly fewer slow waves, and correspondingly less spindle activity - a strong indicator that stimulation improves memory consolidation. More analysis to come.



Amplitude Differences

Amplitude of slow-oscillations is highly correlated to <u>memory improvements</u> and increased spindle activity. The amplitude during the sleep music condition was larger than the condition in all cases.



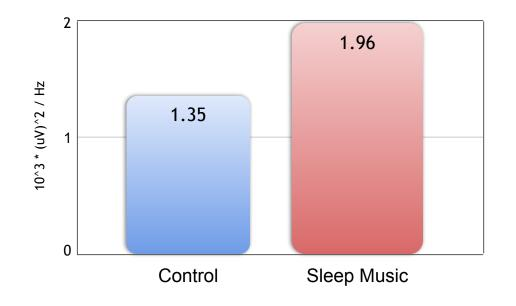
Amplitude Analysis

Over 6 full nights, amplitude was analyzed and averaged across all EEG channels.



Amplitude Analysis Results

Frequency analysis comparison, <u>average</u> over 6 nights. The "up-state" of the slow-oscillations strongly correlated with increased spindle activity. This indicates that sleep music can increase the memory consolidation benefit.



Sleep Music Benefits

- → Healthier sleep pattern: get to sleep faster, stay asleep longer
- → Facilitating long-term <u>memory consolidation</u>
- → Facilitating <u>neuronal plasticity</u>
- → Enhancing *bodily recovery and growth*
- → Clearing of beta-amyloids, adenosine, <u>other toxins</u>
- → Preventing weight gain due to poor SWS, <u>enhancing weight loss efforts</u>
- → Waking up feeling refreshed, not groggy
- → Increasing alertness, <u>daytime performance and memory</u>